
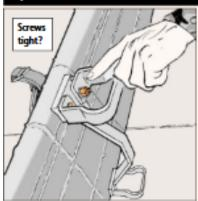

From PS Monthly 614 Pg. 50, 51:



Sometimes even a medical litter, NSN 6530-00-783-7905, needs a little medical attention. Here's a small dose of care:

 Inspect the frame for cracks or wear. Make sure all screws and rivets are tight and in place.





 If the hinge on the spreader bar sticks or shows signs of corrosion, give it a shot of WD-40 or a similar lubricant. That'll loosen rusted parts and protect the metal against moisture. NSN 8030-01-418-9008 gets you an 11-oz aerosol can.



 Look for tears and holes in the nylon cover and repair them while they're still small. You can either tape or patch the cover.



For taping, you'll need a roll of green repair tape. NSN 8315-01-423-6231 gets you a roll 3 inches wide and 50 feet long.

If you plan to patch the cover, the tentage repair kit, NSN 8340-00-262-5767, comes in handy. Cut a patch from the polyester material in the kit and glue it with adhesive, NSN 8040-00-264-3848.

If you find anything on your litter you can't fix or replace, turn it over to direct support.

Replacement Parts



PS 614